


Level 12 Book d

Snake Gets Lost

Rubbish

The Bus Drivers Birthday

Animals That Live in the Sea



12
242
Explanation



Carmelitas Cabbage

We have designed these lesson plans so that, if you wish, you can have the plan in front of you as you teach, rather than a copy of the book. Each page of the book is illustrated in the plans together with some suggestions for teaching. These have been divided into questions and discussion that you may have before the children read the book and after the children have completed the reading. This is not an arbitrary division. Some of you may prefer to explore the meaning and the language in more detail before the children read. Your decisions will depend on the gap between the children's current knowledge and the content, vocabulary, and language of the book they are about to read. Remember that the more information the children have up front, the easier it will be for them to read the text. However, this does not mean that you should read the text to them first.

We have addressed four areas that we think are important in developing good readers. As well as comprehension and decoding, we have addressed the issue of children being able to analyse and use the texts they read. The symbols below guide you to the type of question or discussion.



This symbol relates to comprehension (meaning maker)



This symbol relates to decoding (code breaker)



This symbol relates to critical analysis (text critic or analyser)



This symbol relates to use (text user)

Cover & Title Page

Have the children look at the cover and contents page. Ask them what they think this book will be about. What sorts of things do people throw away?



Ask the children what they think they will learn about rubbish from this text. Have the children think about the contents they have just read. Ask them what two sections the main information has been divided into.

Rubbish

Contents

Introduction Things That Rot Away Things That Do Not Rot Away

AFTER READING

2/3

Engage the children in a discussion about rubbish. What is rubbish? When they throw it out where does it go? What happens to it?



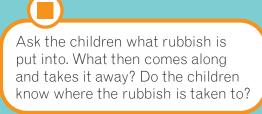
Ask the children what the word *rubbish* looks like. Have them find it in the text and point to it. Ask them how many times it appears on this page. Clap the syllables in *rubbish*.

Introduction

Do you know where your rubbish goes when you throw it away? You put it in your rubbish bin. Then a truck comes and takes it away.

Do you know where the truck takes your rubbish?

AFTER READING



Have the children point to the heading, caption and photo. Discuss whether nonfiction or fiction books are usually organised in this way.

4/5

AFTER READING


Have the children look at this picture. Ask them where this rubbish is. What happens to rubbish at the dump?

ek collects subbid

Ask the children to read the last word on p4. What two words describe *time*? Discuss why there are two adjectives. What do they think is the difference between *a long time* and *a very long time*?

The truck takes your rubbish to a rubbish dump.

But do you know what happens at the rubbish dump? Some rubbish rots away quickly at the rubbish dump. But some things that people throw away last for a very long time.



Ask trucl is it quic

Ask the children where the truck takes the rubbish. What is it that some things do quickly at the rubbish dump? Invite the children to reread the text. Ask them what two types of rubbish are mentioned in the text. The Flying Doctor

Joseph, the Greedy Octopus

3

Encourage a discussion with the children about the rubbish that rots quickly. What does rot mean? Check in the dictionary. What kinds of rubbish do they think rot? Do some rot faster than others?

> Some foods can rot away at the rubbish dump. Apple cores rot away quickly at the rubbish dump.

Have the children scan the text for the word *rot*. Write *rot* on the board. Ask the children to add words that rhyme with *rot* to make a list. How many new words can they make?

0

.....

Ask the children what this chapter is about. What food has been named that rots quickly?

Food rots at a nubbish du

State of the local division in which the local division in the loc

1800

8/9

AFTER READING

6/7

Ask the children if they think that all foods rot at the same rate. Do they think banana and orange skins rot as fast as apple cores?

> But orange skins and banana skins can take up to two years to rat away

Ask the children if they have learnt facts they did not already know. What new facts have they learnt? Where are the new facts in the book?



Ask the children what two things can take up to two years to rot away.

Discuss with the children why there is no heading on p8. Paper rats away at the rubbish dump. It does not not away as quickly as apple cores. Paper can take up to two or three months to not away.

AFTER READING

BEFORE READING

10/11

Ask the children what is found at the rubbish dump that is talked about on this page. How long does it take to rot? Discuss how long it takes different things to rot. Ask the children how long paper takes compared to apple cores and banana and orange skins.

Write *paper* on the board. Underline the ending *er*. Help the children make a list of words ending in *er*. Read the list together.

0

BEFORE READING BEFORE READING

AFTER READING

Have the children read the heading. Ask them what sorts of things they think would not rot away. Ask the children what letter is doubled in rubbish. Have them find two other words in which letters are doubled.

Things That Do Nat Rot Away

Plastic things do not rot away. Plastic bottles and cups stay in the rubbish dump for a very long time.



Glass things do not rot away. They stay in the rubbish dump for a very long time, too.



Have the children read these pages carefully. Ask them what they can learn about glass and plastic from these pages. Plastic and glass have one thing in common at the rubbish dump. Ask the children what it is. Do the photo captions help them find this information? The Flying Doctor

Joseph, the Greedy Octopus

Snake Gets Lost

Rubbish

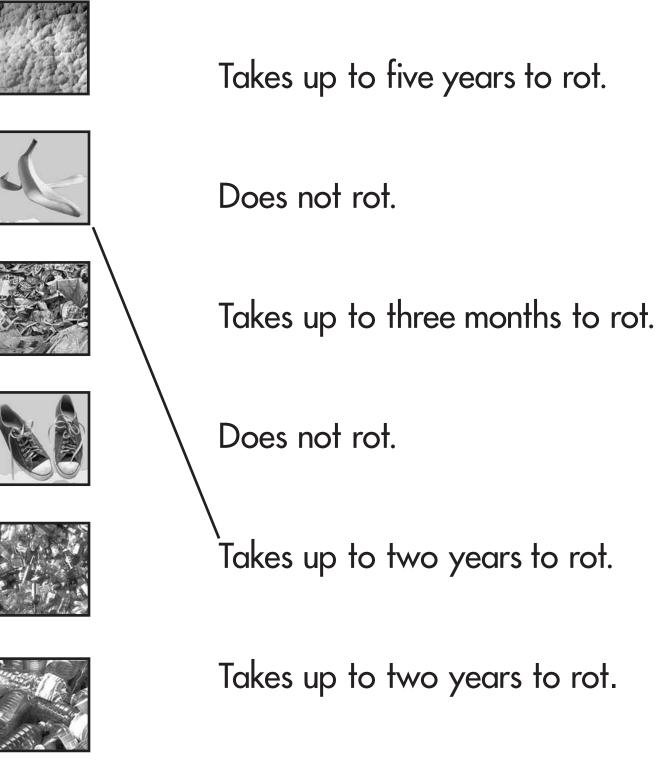
5



12 d Rubbish

How long does each thing pictured below take to rot?
Match the time to the picture.

Name



Permission is given to teachers to reproduce this page for classroom use.

12 d Rubbish Na	ame
I. Use the words dump, rubbis	•
you complete the sentences be	OW.
The truck takes your	to
a	
Some	away quickly at
the	_ •
Apple cores away a	quickly at
the	_ •
Paper away at th	e
·	
Plastic bottles and cups st	ay in the
for a very long tir	ne.
Cans that you drink out a	of do not away.

Permission is given to teachers to reproduce this page for classroom use.