


# Level 14 Book a





Level	14
Word Count	327
Text Type	Literary recount
High Frequency	
Word/s Introduced	mother, me



We have designed these lesson plans so that, if you wish, you can have the plan in front of you as you teach, rather than a copy of the book. Each page of the book is illustrated in the plans together with some suggestions for teaching. These have been divided into questions and discussion that you may have before the children read the book and after the children have completed the reading. This is not an arbitrary division. Some of you may prefer to explore the meaning and the language in more detail before the children read. Your decisions will depend on the gap between the children's current knowledge and the content, vocabulary, and language of the book they are about to read. Remember that the more information the children have up front, the easier it will be for them to read the text. However, this does not mean that you should read the text to them first.

We have addressed four areas that we think are important in developing good readers. As well as comprehension and decoding, we have addressed the issue of children being able to analyse and use the texts they read. The symbols below guide you to the type of question or discussion.



This symbol relates to comprehension (meaning maker)



*This symbol relates to decoding* (code breaker)




*This symbol relates to critical analysis (text critic or analyser)* 




*This symbol relates to use (text user)* 

# Support & Title Page

Ask the children to look at the cover and the title page. Which of these emus is the mother? Who do you think is the one who says "listen to me"? Ask the children what pronoun in the title is used by people to talk about themselves.

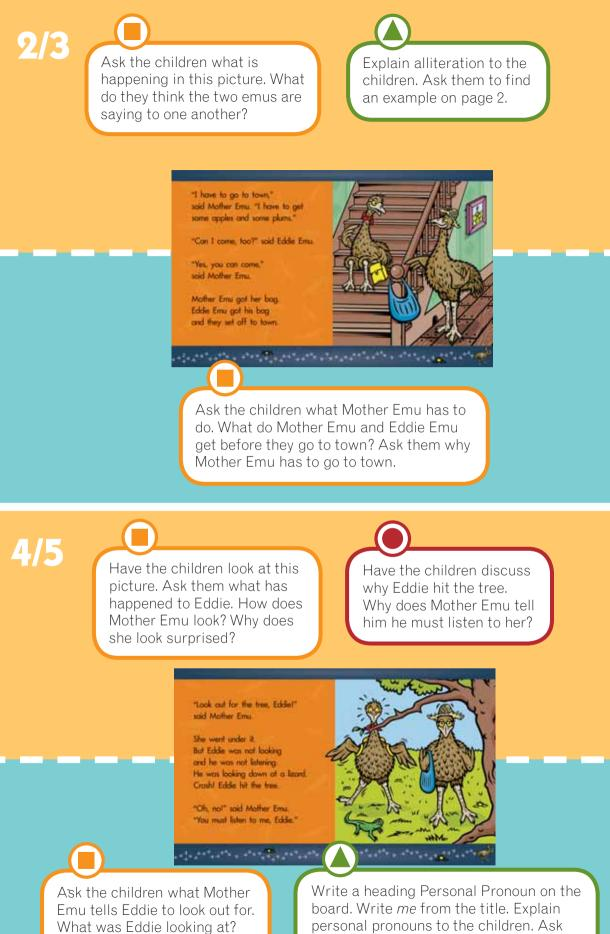






Ask the children what the title is commanding be done.

**AFTER READING** 



AFTER READING

What does Mother Emu say after he has hit the tree?

the children to find personal pronouns on page 4. Write them on the board.

Who Works at the

Listen to Me

**Brian Fixit** 

This Little Boy

Þ

Hot Day at

the

Ringo the Dingo

**People and Gorillas** 

Bessie Bunyip

Farm

6/7

Ask the children if Eddie listened to Mother Emu this time. What do they think he was doing instead? Ask the children what there is in the picture to tell them which way to go.

Mother Emu and Eddle went on. "Look out for that hole, Eddle1"

aniel Mollow Free

She went over it. But Eddle was not looking and he was not listning. He was looking up at a butterfly. Crash! Eddle fell into the hole.

"Oh, nol" said Mother Emu "Eddle, you must listen to me."



ويوادر بالارتجار وتتجاب والالاردان

Ask the children what Mother Emu warns Eddie about. What was Eddie looking at? What does Mother Emu say that Eddie must do? Have the children think about what they have read and study the picture. How does Mother Emu avoid the hole? Is it easier for her to avoid the hole? Why?

100

Ask the children what has happened to Eddie now. Do you think he was listening?

Have the children find the compound word on page 8 – *bumblebee*. Clap the three syllables together. Clap the syllables in *listening*. Ask the children how many syllables they clapped. Clap *butterfly* from page 6.

### Mother Emu and Eddle went on

"Look out for the mud, Eddlet" said Mother Ems.

She went round the mud. But Eddle was not listening and he was not looking. He was looking at a bumblebe Crash1 Eddle fell into the mud.

"Oh, no!" said Mother Emu. "Eddle, you must listen to me.

والمحمول والمحمد والمحمد والمعالية والمتاريخ والمتريح والمحمد والمعرب والمراجع والمحرب

Ask the children what Eddie falls into. Why does he fall into it?

Have the children discuss the following question – Why must Eddie listen to Mother Emu?

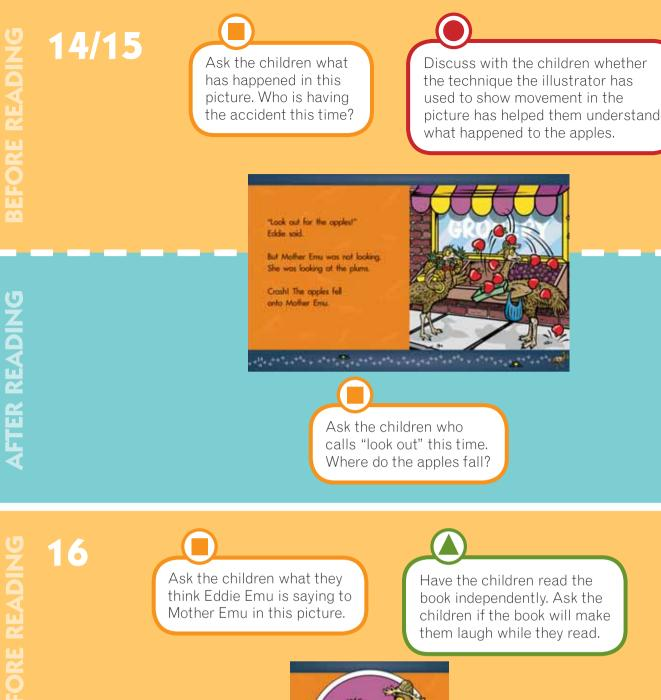
8/9



Emu and Eddie are. What do Mother Emu's apples begin to do? What might happen? Why does Mother Emu choose the apples she gets?

the children to find a word on page 12 that has the same le ending. Compare. Ask the children if they know more words with the same ending.

Who Works at the Supermarket?



6

Ask the children if they thought the end of the story was funny. Invite them to discuss what was funny about the end of this story.

sold Eddie to Mother Emu "You must listen to met"


"Oh no

14 a Listen to Me Name

I. Circle the personal pronouns.

me Eddie Emu she Mother Emu he you lizard I butterfly

2. Circle the sentence that best explains what is happening in this picture.



She went under it. "Look out for the tree, Eddie!" Crash! Eddie hit the tree.

3. Colour the picture.

Permission is given to teachers to reproduce this page for classroom use.

### 14 a Listen to Me

### Name

I. Who did what – match the character to the actions.

## Mother Emu

Hit a tree Pulled out a tray of apples Looking at a bumblebee Went under it Looking at a butterfly Went over it Got a bag Fell in the mud Went round it Fell in the stream Looking at a lizard Looking at plums

Eddie